

# MODERN TECH 3550

Contemporary Insulated Steel Garage Doors





### Modern Tech 3550

### **VALUE**



Door: Ltd Lifetime



Hardware: 3 yr



Springs: 3 yr

- R-10.4 Thermal Rating
- Steel (24 ga.)
- 2" Polystyrene

- 4 Colors
- 46 Panel + Window Designs

**Thermal Rating Customizations** Low Maintenance **Luxury Level** 



### Section Detail

**SECTION DETAIL** Modern Tech panels are produced in smooth heavy-duty 24 gauge exterior skin. All doors are customizable with 46 panel and window combinations and include high quality painted aluminum frame with clear annealed glass.

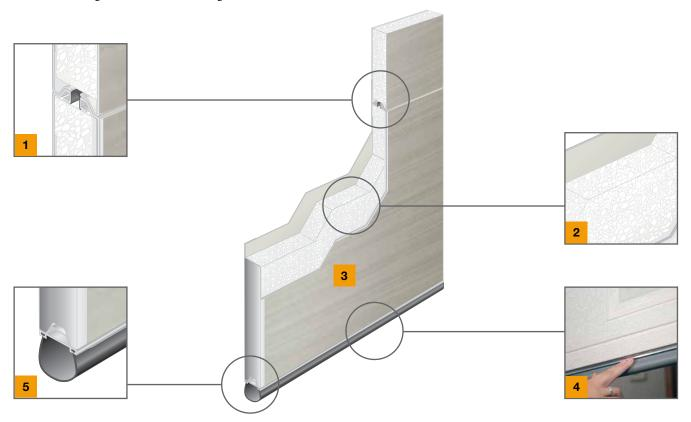
#### Left Facing Page Image:

Black BFR Design with Style B Windows

#### Bottom Left Image:

Close-up of a black panel with smooth texture

# The Industry Leader in Innovative Door Safety, Luxury, and Selection



#### Tongue & Groove Section Joints 1

Precisely designed thermally broken section joints reduce air infiltration and create weather tight seal.

#### Aluminum Retainer 3

Hörmann minimizes floor corrosion by utilizing an aluminum bottom seal retainer that never rusts and is more durable than brittle plastic retainers.

#### Sandwich Construction 2

3-layer steel front and back construction with insulating polystyrene core increases energy savings.

#### Bottom Weather Seal 4

Keeps out wind, rain, debris and other elements for added energy savings.


#### Smooth Steel Texture 3

Heavy-duty 24 gauge steel exterior skin comes in four attractive colors.

# Panel Design Options (8' x 7')

#### CHOOSE YOUR PANEL DESIGN.

Panels come in a wide range of different styles allowing you to choose the perfect match for the design of your home

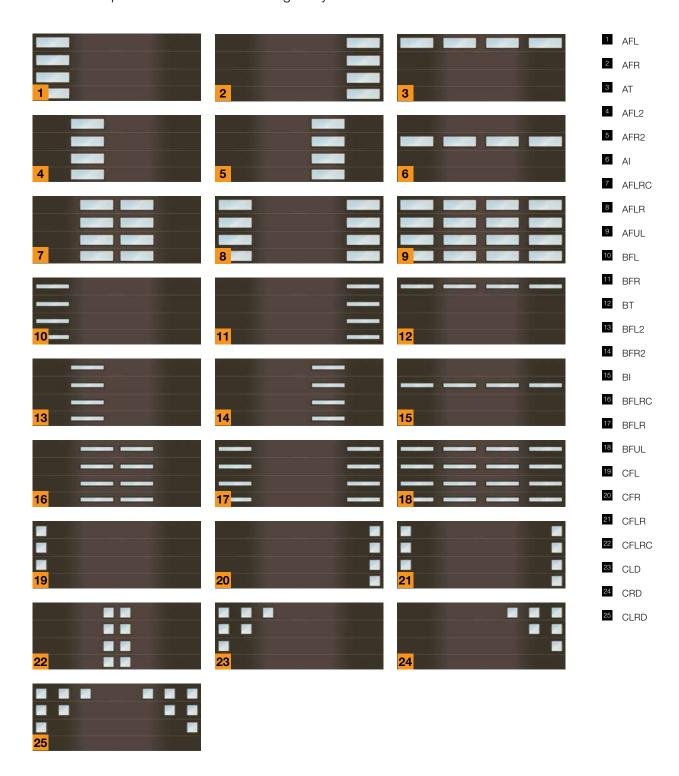




# Panel Design Options (16' x 7')

#### CHOOSE YOUR PANEL DESIGN.

Panels come in a wide range of different styles allowing you to choose the perfect match for the design of your home





### Color Options

#### CHOOSE YOUR BEST MATCH.

Panels are available in four standard colors ready for your personal touch to enhance the look of your home.

- 1 White
- 2 Black Satin
- 3 Dark Bronze
- 4 Brushed Nickel

### Glass Options



- 1/4" Clear
- 2 1/8" Bronze
- White Laminated
- 4 Black Laminated
- 5 1/8" Satin Etch
- 6 Frosted Gluechip
- 7 1/8" Greylite
- 8 1/8" Mistlite
- 9 1/8" P516 Obscure



### FIVE PRODUCTION PLANTS, ONE FAMILY



Puyallup, WA - Sectional Doors



Montgomery, IL - Sectional Doors



Barrie, ON (CAN) - High Performance Doors



As one of the world's leading manufacturers of doors we're committed to providing the best quality, value, and selection.

Whether residential, commercial or industrial, we have the door you're looking for. Each Hörmann product gives you the perfect array of benefits and options to satisfy your customers.

#### **Eastern and Central US**

Toll Free: 877.654.6762 Email: info1@hormann.us Website: hormann.us

#### Western US

Toll Free: 800.522.2264 Email: info@northwestdoor.com Website: northwestdoor.com

#### Canada

Email: info@northwestdoorcanada.ca

website: nwdca.ca

#### Follow us on social media







#### AVAILABLE FROM:







